



CROSS COUNTRY



TUE
7 DEC 2021
10:18

WOMEN SPRINT C,SITTING 1.0 KM

RESULTS SUMMARY As of 7 DEC 2021

JURY		COURSE INFORMATION		
WPNS TD	APEDAILE Len(CAN)	Course Name	CC Sprint Sitting	
WPNS Assistant TD	BRISBIN Dan(CAN)	Height difference	7m	
WPNS Jury Member	WANG Jeff(TPE)	Maximum Climb	7m	
WPNS Jury Member	RAY Tip(USA)	Total Climb	12m	
Chief of Competition	HOLLAND Tom(CAN)	Length of Lap	731m	
	n/a	Number of Laps	1	

Rank	Bib	Name	NPC Code	Sport Class	First Race	Heat:Rank	Race Pts.	WC Pts.
1	31	MASTERS Oksana	USA	LW12	2:23.27	Final:1	1.39	100
2	32	ZAINULLINA Marta	RUS	LW12	2:22.94	Final:2	0.00	80
3	33	GRETSCH Kendall	USA	LW11.5	2:24.24	Final:3	5.46	60
4	34	KOCHEROVA Natalia	RUS	LW12	2:24.52	Final:4	6.63	50
5	37	PICTON Christina	CAN	LW12	2:35.55	Final:5	52.93	45
6	35	IOVLEVA Mariia	RUS	LW12	2:34.69	Final:6	49.32	40
7	36	ABDIKARIMOVA Akzhana	RUS	LW10.5	2:40.58	Semi:4	74.05	36
8	39	DOEDERLEIN Lera	USA	LW12	2:47.11	Semi:4	101.46	32
9	38	BILODEAU Lyne-Marie	CAN	LW12	3:01.46	9	161.69	29
10	41	GORDON Hope	GBR	LW12	3:03.75	10	171.30	26
11	40	RONDEAU Joy	USA	LW11.5	3:21.67	11	246.52	

Weather	Snow Conditions	Temperature		Competitors					
		Air	Snow	Entries	Ranked	DSQ	DNF	DNS	LAP
Sky Clear	Compact	-11.0 °C	0.0 °C	11	11	0	0	0	0

WPNS TD
APEDAILE Len (CAN).

Competition Secretary
KALEF Diana (CAN).

Note:
All times except 'Real Time' are calculated times. Calculated time is the real time multiplied by the athlete's percentage.
Delta – Time difference of the competitor's real time and his/her real time equal to the winners result (skiing time).

Legend:

DNF	Did not finish	DNS	Did not start	DSQ	Disqualified
Delta	Time behind ranked 1	IPC	International Paralympic Committee	TD	Technical Delegate
ITn	Intermediate position n	NPC	National Paralympic Committee		



TUE
7 DEC 2021
10:49

CROSS COUNTRY

WOMEN SPRINT C,STANDING 1.0 KM




RESULTS SUMMARY As of 7 DEC 2021

JURY		COURSE INFORMATION		
WPNS TD	APEDAILE Len(CAN)	Course Name	CC Sprint Standing	
WPNS Assistant TD	BRISBIN Dan(CAN)	Height difference	15m	
WPNS Jury Member	WANG Jeff(TPE)	Maximum Climb	13m	
WPNS Jury Member	RAY Tip(USA)	Total Climb	32m	
Chief of Competition	HOLLAND Tom(CAN)	Length of Lap	1472m	
	n/a	Number of Laps	1	

Rank	Bib	Name	NPC Code	Sport Class	First Race	Heat:Rank	Race Pts.	WC Pts.
1	73	HUDAK Brittany	CAN	LW8	4:18.17	Final:1	1.44	100
2	71	WILKIE Natalie	CAN	LW8	4:17.55	Final:2	0.00	80
3	74	MIKHEEVA Iuliia	RUS	LW8	4:29.30	Final:3	27.37	60
4	79	YOUNG Emily	CAN	LW6	4:24.17	Final:4	15.42	50
5	72	RUMYANTSEVA Ekaterina	RUS	LW5/7	4:29.46	Final:5	27.75	45
6	75	FARON Iweta	POL	LW8	4:46.72	Final:6	67.96	40
7	77	ABE Yurika	JPN	LW6	4:44.36	Semi:4	62.46	36
8	76	ARAVICH Danielle	USA	LW8	5:16.13	Semi:4	136.47	32
9	80	MILLER Grace	USA	LW8	5:24.50	9	155.97	29
10	78	PINTO Chloe	FRA	LW9	5:52.61	10	221.46	

Weather	Snow Conditions	Temperature		Competitors					
		Air	Snow	Entries	Ranked	DSQ	DNF	DNS	LAP
Sky Clear	Compact	-10.0 °C	0.0 °C	10	10	0	0	0	0

WPNS TD

APEDAILE Len (CAN).

Competition Secretary

KALEF Diana (CAN).

Note:

All times except 'Real Time' are calculated times. Calculated time is the real time multiplied by the athlete's percentage.
Delta – Time difference of the competitor's real time and his/her real time equal to the winners result (skiing time).

Legend:

DNF	Did not finish	DNS	Did not start	DSQ	Disqualified
Delta	Time behind ranked 1	IPC	International Paralympic Committee	TD	Technical Delegate
ITn	Intermediate position n	NPC	National Paralympic Committee		



TUE
7 DEC 2021
11:21

CROSS COUNTRY

WOMEN SPRINT C,VISUAL. IMP. 1.0 KM



OFFICIAL RESULTS FINAL As of 7 DEC 2021

JURY		COURSE INFORMATION		
WPNS TD	APEDAILE Len(CAN)	Course Name	CC Sprint Standing	
WPNS Assistant TD	BRISBIN Dan(CAN)	Height difference	15m	
WPNS Jury Member	WANG Jeff(TPE)	Maximum Climb	13m	
WPNS Jury Member	RAY Tip(USA)	Total Climb	32m	
Chief of Competition	HOLLAND Tom(CAN)	Length of Lap	1472m	
	n/a	Number of Laps	1	

Rank	Bib	Name	NPC Code	Sport Class	First Race	Heat:Rank	Race Pts.	WC Pts.
1	121	PANFEROVA Anna <i>Guide: ZHUKOV Andrei</i>	RUS	B2	4:08.08	Final:1	0.00	100
2	129	TERESHCHENKOVA M <i>Guide: PODZOROV Anton</i>	RUS	B3	4:18.13	Final:2	24.31	80
3	126	HOESCH Vivian <i>Guide: GRIMM Florian</i>	GER	B1	4:28.75	Final:3	49.99	60
4	131	BAGIIAN Anastasiia <i>Guide: SINIAKIN Sergei</i>	RUS	B1	4:15.68	Final:RAL	18.38	50
5	127	SMIRNOVA Iuliia <i>Guide: TARASOV Roman</i>	RUS	B2	4:40.92	Semi:3	79.43	45
6	123	GALITSYNA Marina <i>Guide: PIROGOV Maksim</i>	RUS	B1	4:35.53	Semi:4	66.39	40
7	122	KHLYZOVA Vera <i>Guide: IAKIMOVA Natalia</i>	RUS	B2	4:26.38	Semi:RAL	44.26	36
8	130	MOSHKOVSKAIA E <i>Guide: TIKHONOV Petr</i>	RUS	B2	4:49.68	Semi:RAL	100.61	32
9	125	UMRILOVA Vlada <i>Guide: VESELOV Artem</i>	RUS	B3	4:52.97	9	108.57	29
10	128	GORSKA Aneta <i>Guide: SPIERENBURG C</i>	POL	B2	5:19.13	10	171.84	26



TUE
7 DEC 2021
11:21

CROSS COUNTRY

WOMEN SPRINT C,VISUAL. IMP. 1.0 KM


OFFICIAL RESULTS FINAL As of 7 DEC 2021

Weather	Snow Conditions	Temperature		Competitors					
		Air	Snow	Entries	Ranked	DSQ	DNF	DNS	LAP
Sky Clear	Compact	-10.0 °C	0.0 °C	10	10	0	0	0	0

WPNS TD 
APEDAILE Len (CAN).

Competition Secretary
KALEF Diana (CAN).

Note:

All times except 'Real Time' are calculated times. Calculated time is the real time multiplied by the athlete's percentage.
Delta – Time difference of the competitor's real time and his/her real time equal to the winners result (skiing time).

Legend:

DNF	Did not finish	DNS	Did not start	DSQ	Disqualified
Delta	Time behind ranked 1	IPC	International Paralympic Committee	TD	Technical Delegate
ITn	Intermediate position n	NPC	National Paralympic Committee		



CROSS COUNTRY



SAT
4 DEC 2021
10:12

MEN SHORT C, SITTING 5.0 KM

FINAL

OFFICIAL RESULTS As of 4 DEC 2021

JURY		COURSE INFORMATION			
WPNS TD	APEDAILE Len(CAN)	Course Name	CC Short Sitting		
WPNS Assistant TD	BRISBIN Dan(CAN)	Height difference	21m		
Chief of Competition	HOLLAND Tom(CAN)	Maximum Climb	14m		
	n/a	Total Climb	52m		
	n/a	Length of Lap	2431m		
	n/a	Number of Laps	2		

Rank	Bib	Name	NPC Code	Sport Class	%	2.5 Km Time(Rk)	Real Time	Delta	Result	Race Pts.	WC Pts.
1	46	ROMELE Giuseppe	ITA	LW11	93	6:14.7 (2)	14:00.1		13:01.3	0.00	100
2	47	GOLUBKOV Ivan	RUS	LW11.5	96	6:07.2 (1)	13:44.3	+10.5	13:11.3	7.68	80
3	44	BRITIK Danila	RUS	LW10.5	87	6:25.9 (4)	15:35.5	+37.5	13:33.9	25.04	60
4	45	DAVIDOVICH Aleksandr	RUS	LW12	100	6:27.4 (5)	13:35.4	+34.1	13:35.4	26.19	50
5	40	CAMERON Collin	CAN	LW11.5	96	6:20.5 (3)	14:12.9	+39.1	13:38.8	28.80	45
6	41	SHIN Eui Hyun	KOR	LW12	100	6:35.4 (6)	13:52.7	+51.4	13:52.7	39.47	40
7	42	PIKE Aaron	USA	LW11.5	96	6:37.6 (8)	14:29.6	+55.8	13:54.8	41.09	36
8	39	ZAPLOTINSKY Derek	CAN	LW10.5	87	6:39.6 (10)	16:01.2	+1:03.2	13:56.2	42.16	32
9	38	MEENAGH Scott	GBR	LW12	100	6:39.3 (9)	13:56.4	+55.1	13:56.4	42.31	29
10	43	CNOSSSEN Daniel	USA	LW12	100	6:36.8 (7)	13:59.3	+58.0	13:59.3	44.54	26
11	21	FURUBERG Arnt Christian	SWE	LW11.5	96	6:54.3 (11)	15:03.1	+1:29.3	14:27.0	65.81	24
12	37	ARNOLD Steve	GBR	LW12	100	6:58.1 (12)	14:35.7	+1:34.4	14:35.7	72.49	22
13	32	PLEWA Krzysztof	POL	LW12	100	7:07.9 (13)	14:44.6	+1:43.3	14:44.6	79.33	20
14	24	FORTIER Sebastien	CAN	LW11.5	96	7:09.5 (14)	15:39.4	+2:05.6	15:01.8	92.54	18
15	29	HESS Ethan	CAN	LW12	100	7:12.7 (15)	15:24.0	+2:22.7	15:24.0	109.59	16
16	35	THOMAS Steve	GBR	LW12	100	7:24.5 (17)	15:48.4	+2:47.1	15:48.4	128.32	15
17	25	MINAMOTO Takaharu	JPN	LW12	100	7:32.3 (18)	15:52.7	+2:51.4	15:52.7	131.63	14
18	34	MORI Hiroaki	JPN	LW12	100	7:23.2 (16)	16:00.7	+2:59.4	16:00.7	137.77	13
19	27	SAMMARELLI Leo	CAN	LW10	86	7:38.2 (21)	18:38.9	+3:30.4	16:02.3	139.00	12
20	33	WON Yoomin	KOR	LW11.5	96	7:37.7 (20)	16:47.7	+3:13.9	16:07.4	142.92	11
21	26	BIGLIONE Michele	ITA	LW12	100	7:33.8 (19)	16:10.1	+3:08.8	16:10.1	144.99	10
22	36	PRICE Bryan	USA	LW11.5	96	7:44.4 (22)	17:14.3	+3:40.5	16:32.9	162.50	9
23	31	SWEENEY Joshua	USA	LW12	100	8:03.8 (24)	16:42.0	+3:40.7	16:42.0	169.49	8
24	30	SHIBATA Masakiyo	JPN	LW11.5	96	8:13.0 (25)	17:43.9	+4:10.1	17:01.3	184.31	
25	22	BOURQUE Yves	CAN	LW11	93	8:02.9 (23)	18:26.5	+4:26.4	17:09.0	190.22	
26	28	WIBERG Ty	USA	LW12	100	9:21.4 (26)	19:51.5	+6:50.2	19:51.5	315.01	
27	23	JEONG Jaeseok	KOR	LW10.5	87	11:39.9 (27)	24:21.6	+9:23.6	21:11.6	376.53	



SAT
4 DEC 2021
10:12

CROSS COUNTRY

MEN SHORT C, SITTING 5.0 KM

FINAL



OFFICIAL RESULTS As of 4 DEC 2021

Weather	Snow Conditions	Temperature		Competitors					
		Air	Snow	Entries	Ranked	DSQ	DNF	DNS	LAP
Partly cloudy	Compact	-11.0 °C	0.0 °C	27	27	0	0	0	0

WPNS TD  APEDAILE Len (CAN).

Competition Secretary KALEF Diana (CAN).

Note:

All times except 'Real Time' are calculated times. Calculated time is the real time multiplied by the athlete's percentage.
Delta – Time difference of the competitor's real time and his/her real time equal to the winners result (skiing time).

Legend:

DNF	Did not finish	DNS	Did not start	DSQ	Disqualified
Delta	Time behind ranked 1	IPC	International Paralympic Committee	TD	Technical Delegate
ITn	Intermediate position n	NPC	National Paralympic Committee		

Canmore 2021 World Para Nordic Skiing World Cup



CROSS COUNTRY



SAT
4 DEC 2021
12:40

MEN SHORT C, STANDING 7.5 KM

FINAL

OFFICIAL RESULTS As of 4 DEC 2021

JURY			COURSE INFORMATION		
WPNS TD	APEDAILE Len(CAN)		Course Name	CC Short Standing Men	
WPNS Assistant TD	BRISBIN Dan(CAN)		Height difference	31m	
Chief of Competition	HOLLAND Tom(CAN)		Maximum Climb	31m	
	n/a		Total Climb	112m	
	n/a		Length of Lap	2500m	
	n/a		Number of Laps	3	

Rank	Bib	Name	NPC Code	Sport Class	%	2.5 Km Time(Rk)	5.0 Km Time(Rk)	Real Time	Delta	Result	Race Pts.	WC Pts.
1	100	LEKOMTSEV Vladislav	RUS	LW6	90	5:57.2 (3)	12:13.8 (2)	20:48.6		18:43.7	0.00	100
2	97	MALYSHEV Vitalii	RUS	LW9	88	5:53.9 (1)	12:13.0 (1)	21:18.0	+01.0	18:44.6	0.48	80
3	95	ARENDZ Mark	CAN	LW6	90	6:00.4 (4)	12:36.5 (3)	21:35.6	+47.0	19:26.0	22.59	60
4	92	KAWAYOKE Taiki	JPN	LW5/7	80	6:06.9 (5)	12:51.2 (5)	24:54.1	+1:29.4	19:55.3	38.23	50
5	98	DAVIET Benjamin	FRA	LW2	92	5:55.6 (2)	12:44.2 (4)	21:41.8	+1:20.3	19:57.7	39.51	45
6	93	PRONKOV Aleksandr	RUS	LW5/7	80	6:22.2 (7)	13:15.9 (7)	25:23.2	+1:58.5	20:18.6	50.67	40
7	99	MINNEGULOV Rushan	RUS	LW8	92	6:19.6 (6)	13:04.0 (6)	22:09.8	+1:48.3	20:23.4	53.23	36
8	91	NITTA Yoshihiro	JPN	LW8	92	6:39.1 (9)	13:35.6 (8)	22:45.8	+2:24.3	20:56.5	70.91	32
9	94	KODLOZEROV Ivan	RUS	LW8	92	6:31.8 (8)	13:36.9 (9)	23:00.3	+2:38.8	21:09.9	78.06	29
10	96	SKUPIEN Witold	POL	LW5/7	80	6:45.1 (11)	13:56.4 (10)	26:40.3	+3:15.6	21:20.2	83.56	26
11	89	REITER Ruslan	USA	LW8	92	7:00.6 (12)	14:31.9 (12)	23:55.5	+3:34.0	22:00.7	105.19	24
12	90	BALUKHTO Oleg	RUS	LW6	90	6:44.6 (10)	14:17.4 (11)	24:38.5	+3:49.9	22:10.7	110.53	22
13	87	IWAMOTO Keigo	JPN	LW3	86	7:05.2 (14)	14:47.3 (13)	26:25.7	+4:39.0	22:43.7	128.15	20
14	82	BATMUNKH Ganbold	MGL	LW6	90	7:00.8 (13)	14:53.5 (14)	25:45.1	+4:56.5	23:10.6	142.51	18
15	86	TONINELLI Cristian	ITA	LW8	92	7:28.7 (17)	15:21.9 (16)	25:38.0	+5:16.5	23:35.0	155.54	16
16	88	TAVASCI Luca	SUI	LW8	92	7:15.3 (15)	15:17.6 (15)	25:40.1	+5:18.6	23:36.9	156.55	15
17	81	TSEGMID Dashdorj	MGL	LW8	92	7:22.7 (16)	15:25.9 (17)	25:40.3	+5:18.8	23:37.1	156.66	14
18	84	BARBER Kyle	CAN	LW5/7	80	7:29.2 (18)	15:38.7 (18)	30:04.7	+6:40.0	24:03.8	170.92	13
19	85	SHEA Drew	USA	LW8	92	8:00.7 (19)	16:23.9 (19)	27:02.4	+6:40.9	24:52.6	196.97	
20	83	LECOURS Charles	CAN	LW9	88	8:21.5 (20)	17:47.9 (20)	31:47.2	+10:30.2	27:58.3	296.13	

Weather	Snow Conditions	Temperature		Competitors					
		Air	Snow	Entries	Ranked	DSQ	DNF	DNS	LAP
Partly cloudy	Compact	-8.0 °C	0.0 °C	20	20	0	0	0	0

WPNS TD

APEDAILE Len (CAN).

Competition Secretary

KALEF Diana (CAN).

Note:
All times except 'Real Time' are calculated times. Calculated time is the real time multiplied by the athlete's percentage.
Delta – Time difference of the competitor's real time and his/her real time equal to the winners result (skiing time).

Legend:					
DNF	Did not finish	DNS	Did not start	DSQ	Disqualified
Delta	Time behind ranked 1	IPC	International Paralympic Committee	TD	Technical Delegate
ITn	Intermediate position n	NPC	National Paralympic Committee		



CROSS COUNTRY



MEN SHORT C, VISUALLY IMP. 7.5 KM

SAT
4 DEC 2021
13:10

FINAL

OFFICIAL RESULTS As of 4 DEC 2021

JURY			COURSE INFORMATION		
WPNS TD	APEDAILE Len(CAN)	Course Name	CC Short Standing Men		
WPNS Assistant TD	BRISBIN Dan(CAN)	Height difference	31m		
Chief of Competition	HOLLAND Tom(CAN)	Maximum Climb	31m		
	n/a	Total Climb	112m		
	n/a	Length of Lap	2500m		
	n/a	Number of Laps	3		

Rank	Bib	Name	NPC Code	Sport Class	%	2.5 Km Time(RK)	5.0 Km Time(RK)	Real Time	Delta	Result	Race Pts.	WC Pts.
1	127	MCKEEVER Brian Guide: NISHIKAWA G	CAN	B3	100	6:01.6 (2)	12:25.1 (3)	18:54.2		18:54.2	0.00	100
2	111	PONOMAREV Oleg Guide: ROMANOV Andrei	RUS	B3	100	5:55.3 (1)	12:22.5 (2)	19:00.3	+06.1	19:00.3	3.23	80
3	128	MODIN Zebastian Guide: PERSSON Erik	SWE	B1	88	6:02.4 (3)	12:19.0 (1)	21:42.6	+13.7	19:06.3	6.40	60
4	125	ADICOFF Jake Guide: HAMILTON Simi	USA	B3	100	6:07.2 (4)	12:41.6 (4)	19:32.5	+38.3	19:32.5	20.26	50
5	129	CHOKHLAEV Stanislav Guide: KOLODIICHUK Oleg	RUS	B1	88	6:07.7 (5)	12:56.6 (5)	22:47.9	+1:19.0	20:03.8	36.82	45
6	124	ARTEMOV Aleksandr Guide: CHEREPANOV Ilia	RUS	B1	88	6:19.8 (7)	13:12.4 (6)	23:28.2	+1:59.3	20:39.2	55.55	40
7	126	POLUKHIN Nikolai Guide: BEREZIN Eduard	RUS	B2	99	6:42.9 (9)	13:35.7 (8)	20:57.6	+1:51.9	20:45.0	58.61	36
8	113	UDALTSOV Vladimir Guide: BOGACHEV Ruslan	RUS	B3	100	6:16.6 (6)	13:27.4 (7)	20:52.0	+1:57.8	20:52.0	62.32	32
9	123	GARBOWSKI Piotr Guide: TWARDOWSKI J	POL	B3	100	6:39.9 (8)	13:53.4 (9)	21:34.1	+2:39.9	21:34.1	84.59	29
10	119	BURDOV Nikolai Guide: SINIAKIN Sergei	RUS	B3	100	6:43.7 (10)	14:20.7 (11)	22:11.7	+3:17.5	22:11.7	104.48	26
11	122	KHAIRULLIN Vladimir Guide: GORSHKOV Dmitrii	RUS	B3	100	6:45.4 (12)	14:26.5 (12)	22:12.5	+3:18.3	22:12.5	104.90	24
12	112	POVAROV Nikita Guide: EFREMOV Daniil	RUS	B3	100	6:44.7 (11)	14:15.6 (10)	22:24.0	+3:29.8	22:24.0	110.99	22
13	121	CHULKIN Aleksandr Guide: TOKAREV Andrei	RUS	B2	99	6:48.5 (13)	14:35.6 (13)	23:11.1	+4:05.4	22:57.2	128.55	20
14	116	BACHINSKY Jesse Guide: NADLERSMITH Levi	CAN	B2	99	7:21.6 (14)	15:11.6 (14)	23:34.5	+4:28.8	23:20.4	140.82	18
15	115	ARIYASU Ryohei Guide: FUJITA Yuhei	JPN	B2	99	7:50.9 (17)	16:04.4 (15)	24:50.0	+5:44.3	24:35.1	180.34	
16	114	NOWICKI Pawel Guide: KOBRYN Jan	POL	B1	88	7:58.8 (18)	16:22.8 (16)	28:23.5	+6:54.6	24:59.1	193.03	
17	118	GIL Pawel	POL	B3	100	7:45.2 (15)	16:30.3 (17)	25:42.5	+6:48.3	25:42.5	215.99	
18	120	NELSON Max Guide: MICHAUD Nick	USA	B3	100	7:49.3 (16)	16:37.4 (18)	25:45.2	+6:51.0	25:45.2	217.42	
19	117	BIENKO Blazej Guide: DEREN Grzegorz	POL	B3	100	8:41.1 (19)	18:07.8 (19)	27:53.6	+8:59.4	27:53.6	285.35	



SAT
4 DEC 2021
13:10

CROSS COUNTRY

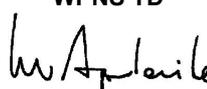
MEN SHORT C, VISUALLY IMP. 7.5 KM

FINAL



OFFICIAL RESULTS As of 4 DEC 2021

Weather	Snow Conditions	Temperature		Competitors					
		Air	Snow	Entries	Ranked	DSQ	DNF	DNS	LAP
Partly cloudy	Compact	-8.0 °C	0.0 °C	19	19	0	0	0	0

WPNS TD  APEDAILE Len (CAN).

Competition Secretary KALEF Diana (CAN).

Note:

All times except 'Real Time' are calculated times. Calculated time is the real time multiplied by the athlete's percentage.
Delta – Time difference of the competitor's real time and his/her real time equal to the winners result (skiing time).

Legend:

DNF	Did not finish	DNS	Did not start	DSQ	Disqualified
Delta	Time behind ranked 1	IPC	International Paralympic Committee	TD	Technical Delegate
ITn	Intermediate position n	NPC	National Paralympic Committee		



CROSS COUNTRY



SUN
5 DEC 2021
10:30

WOMEN MIDDLE F, SITTING 7.5 KM

FINAL

OFFICIAL RESULTS As of 5 DEC 2021

JURY			COURSE INFORMATION		
WPNS TD	APEDAILE Len(CAN)		Course Name	CC Middle Sitting Women	
WPNS Assistant TD	BRISBIN Dan(CAN)		Height difference	21m	
Chief of Competition	HOLLAND Tom(CAN)		Maximum Climb	14m	
	n/a		Total Climb	52m	
	n/a		Length of Lap	2431m	
	n/a		Number of Laps	3	

Rank	Bib	Name	NPC Code	Sport Class	%	2.5 Km Time(Rk)	5.0 Km Time(Rk)	Real Time	Delta	Result	Race Pts.	WC Pts.
1	40	MASTERS Oksana	USA	LW12	100	6:44.9 (1)	13:59.6 (1)	21:25.4		21:25.4	0.00	100
2	38	GRETSCH Kendall	USA	LW11.5	96	7:17.6 (3)	14:43.3 (2)	23:22.3	+1:03.3	22:26.2	28.38	80
3	37	KOCHEROVA Natalia	RUS	LW12	100	7:20.0 (4)	15:07.1 (4)	23:04.9	+1:39.5	23:04.9	46.44	60
4	39	ZAINULLINA Marta	RUS	LW12	100	7:16.7 (2)	15:04.3 (3)	23:08.1	+1:42.7	23:08.1	47.94	50
5	35	IOVLEVA Mariia	RUS	LW12	100	7:44.1 (5)	15:49.7 (5)	24:08.3	+2:42.9	24:08.3	76.04	45
6	36	GULIAEVA Irina	RUS	LW12	100	7:49.8 (6)	15:57.5 (6)	24:21.4	+2:56.0	24:21.4	82.15	40
7	34	ABDIKARIMOVA Akzhana	RUS	LW10.5	87	7:53.3 (7)	16:13.2 (7)	28:38.1	+4:00.6	24:54.7	97.70	36
8	32	DOEDERLEIN Lera	USA	LW12	100	9:03.3 (8)	18:26.6 (8)	28:08.4	+6:43.0	28:08.4	188.11	
9	33	BILODEAU Lyne-Marie	CAN	LW12	100	9:24.0 (9)	19:28.2 (9)	29:40.7	+8:15.3	29:40.7	231.20	
10	31	MARTIN Erin	USA	LW10	86	9:41.8 (10)	20:00.0 (10)	35:29.6	+10:35.0	30:31.5	254.91	

Weather	Snow Conditions	Temperature		Competitors					
		Air	Snow	Entries	Ranked	DSQ	DNF	DNS	LAP
				10	10	0	0	0	0

WPNS TD
W Apedaile
APEDAILE Len (CAN).

Competition Secretary

STEPHEN Allison (CAN).

Note:
All times except 'Real Time' are calculated times. Calculated time is the real time multiplied by the athlete's percentage.
Delta – Time difference of the competitor's real time and his/her real time equal to the winners result (skiing time).

Legend:
DNF Did not finish **DNS** Did not start **DSQ** Disqualified
Delta Time behind ranked 1 **IPC** International Paralympic Committee **TD** Technical Delegate
ITn Intermediate position n **NPC** National Paralympic Committee



SUN
5 DEC 2021
13:55

Canmore 2021 World Para Nordic Skiing World Cup

CROSS COUNTRY

OFFICIAL RESULTS

WOMEN MIDDLE F,STANDING 10.0 KM As of 5 DEC 2021



FINAL

JURY			COURSE INFORMATION		
WPNS TD	APEDAILE Len(CAN)		Course Name	CC Middle Standing Women	
WPNS Assistant TD	BRISBIN Dan(CAN)		Height difference	31m	
Chief of Competition	HOLLAND Tom(CAN)		Maximum Climb	31m	
	n/a		Total Climb	112m	
	n/a		Length of Lap	2500m	
	n/a		Number of Laps	4	

Rank	Bib	Name	NPC Code	Sport Class	%	2.5 Km Time(Rk)	5.0 Km Time(Rk)	7.5 Km Time(Rk)	Real Time	Delta	Result	Race Pts.	WC Pts.
1	107	WILKIE Natalie	CAN	LW8	96	6:42.0 (1)	13:51.0 (1)	21:01.3 (1)	29:23.1		28:12.6	0.00	100
2	110	HUDAK Brittany	CAN	LW8	96	6:54.5 (3)	14:13.6 (3)	21:29.6 (3)	30:05.3	+42.2	28:53.1	14.36	80
3	109	RUMYANTSEVA Ekaterina	RUS	LW5/7	90	6:42.7 (2)	13:52.3 (2)	21:25.3 (2)	32:15.9	+55.3	29:02.3	17.62	60
4	106	FARON Iweta	POL	LW8	96	7:06.2 (4)	14:35.2 (4)	22:12.4 (4)	31:16.9	+1:53.8	30:01.8	38.71	50
5	108	MIKHEEVA Iuliia	RUS	LW8	96	7:15.6 (6)	15:02.4 (5)	22:38.0 (5)	31:51.4	+2:28.3	30:34.9	50.44	45
6	102	YOUNG Emily	CAN	LW6	95	7:13.1 (5)	15:03.4 (6)	22:57.1 (6)	32:40.8	+2:59.1	31:02.8	60.33	40
7	105	ARAVICH Danielle	USA	LW8	96	7:22.6 (7)	15:19.8 (7)	23:34.2 (7)	33:01.5	+3:38.4	31:42.2	74.30	36
8	101	MILLER Grace	USA	LW8	96	7:47.0 (8)	16:09.2 (8)	24:38.3 (8)	34:48.4	+5:25.3	33:24.9	110.71	32
9	104	DEKIJIMA Momoko	JPN	LW6	95	7:54.4 (9)	16:42.2 (9)	25:36.9 (9)	36:39.2	+6:57.5	34:49.2	140.59	29
10	103	IWAMOTO Mika	JPN	LW8	96	8:46.4 (10)	18:19.1 (10)	28:05.7 (10)	39:53.5	+10:30.4	38:17.8	214.53	



SUN
5 DEC 2021
13:55

FINAL

Weather	Snow Conditions	Temperature		Competitors					
		Air	Snow	Entries	Ranked	DSQ	DNF	DNS	LAP
Partly cloudy	Compact	-10.0 °C	0.0 °C	10	10	0	0	0	0

WPNS TD

APEDAILE Len (CAN).

Competition Secretary
STEPHEN Allison (CAN).

Note:

All times except 'Real Time' are calculated times. Calculated time is the real time multiplied by the athlete's percentage.
Delta – Time difference of the competitor's real time and his/her real time equal to the winners result (skiing time).

Legend:

DNF	Did not finish	DNS	Did not start	DSQ	Disqualified
Delta	Time behind ranked 1	IPC	International Paralympic Committee	TD	Technical Delegate
ITn	Intermediate position n	NPC	National Paralympic Committee		



SUN
5 DEC 2021
14:40



JURY			COURSE INFORMATION		
WPNS TD	APEDAILE Len(CAN)		Course Name	CC Middle Standing Women	
WPNS Assistant TD	BRISBIN Dan(CAN)		Height difference	31m	
Chief of Competition	HOLLAND Tom(CAN)		Maximum Climb	31m	
	n/a		Total Climb	112m	
	n/a		Length of Lap	2500m	
	n/a		Number of Laps	4	

Rank	Bib	Name	NPC Code	Sport Class	%	2.5 Km Time(Rk)	5.0 Km Time(Rk)	7.5 Km Time(Rk)	Real Time	Delta	Result	Race Pts.	WC Pts.
1	131	PANFEROVA Anna <i>Guide: ZHUKOV Andrei</i>	RUS	B2	99	6:16.9 (1)	13:09.7 (1)	20:10.1 (2)	27:33.8		27:17.3	0.00	100
2	130	KHLYZOVA Vera <i>Guide: IAKIMOVA Natalia</i>	RUS	B2	99	6:21.4 (2)	13:09.8 (2)	20:02.0 (1)	27:34.0	+00.2	27:17.5	0.07	80
3	122	BAGIIAN Anastasiia <i>Guide: SINIAKIN Sergei</i>	RUS	B1	88	6:53.0 (6)	13:56.4 (4)	21:00.3 (4)	32:12.2	+1:11.7	28:20.3	23.09	60
4	126	SMIRNOVA Iuliia <i>Guide: TARASOV Roman</i>	RUS	B2	99	6:38.1 (3)	13:38.3 (3)	20:59.2 (3)	28:46.9	+1:13.1	28:29.6	26.49	50
5	127	HOESCH Vivian <i>Guide: GRIMM Florian</i>	GER	B1	88	6:46.1 (5)	13:56.8 (5)	21:34.0 (5)	33:32.1	+2:31.6	29:30.6	48.85	45
6	121	TERESHCHENKOVA M <i>Guide: PODZOROV Anton</i>	RUS	B3	100	7:01.7 (8)	14:37.0 (6)	22:18.6 (6)	30:05.4	+2:48.1	30:05.4	61.60	40
7	129	GALITSYNA Marina <i>Guide: TOKAREV Andrei</i>	RUS	B1	88	7:00.0 (7)	14:55.1 (7)	22:29.2 (7)	34:26.1	+3:25.6	30:18.2	66.29	36
8	125	WALTER Leonie Maria <i>Guide: STRECKER Pirmin</i>	GER	B2	99	7:01.8 (9)	14:58.0 (8)	22:56.2 (8)	31:15.5	+3:41.7	30:56.7	80.40	32
9	128	UMRILOVA Vlada <i>Guide: VESELOV Artem</i>	RUS	B3	100	7:23.2 (10)	15:23.4 (9)	23:29.0 (9)	31:54.7	+4:37.4	31:54.7	101.66	29
10	123	GORSKA Aneta <i>Guide: SPIERENBURG C</i>	POL	B2	99	9:22.6 (11)	19:37.0 (10)	29:51.9 (10)	40:57.4	+13:23.6	40:32.8	291.52	



SUN
5 DEC 2021
14:40

Canmore 2021 World Para Nordic Skiing World Cup

CROSS COUNTRY

OFFICIAL RESULTS

WOMEN MIDDLE F, VISUALLY IMP. 10.0 KM^{As} of 5 DEC 2021



FINAL

Did Not Finish				Time(Rk)	Time(Rk)	Time(Rk)	
124	KLUG Clara	GER	B1	88	6:44.1 (4)	00.0	
Guide: HAERTL Martin							

Weather	Snow Conditions	Temperature		Competitors					
		Air	Snow	Entries	Ranked	DSQ	DNF	DNS	LAP
Partly cloudy	Compact	-10.0 °C	0.0 °C	11	10	0	1	0	0

WPNS TD
APEDAILE Len (CAN).

Competition Secretary
STEPHEN Allison (CAN).

Note:
All times except 'Real Time' are calculated times. Calculated time is the real time multiplied by the athlete's percentage.
Delta – Time difference of the competitor's real time and his/her real time equal to the winners result (skiing time).

Legend:	Did not finish	DNS	Did not start	DSQ	Disqualified
DNF	Did not finish	IPC	International Paralympic Committee	TD	Technical Delegate
Delta	Time behind ranked 1	NPC	National Paralympic Committee		
ITn	Intermediate position n				



TUE
7 DEC 2021
10:00

CROSS COUNTRY

MEN SPRINT C, SITTING 1.0 KM



RESULTS SUMMARY As of 7 DEC 2021

JURY		COURSE INFORMATION		
WPNS TD	APEDAILE Len(CAN)	Course Name	CC Sprint Sitting	
WPNS Assistant TD	BRISBIN Dan(CAN)	Height difference	7m	
WPNS Jury Member	WANG Jeff(TPE)	Maximum Climb	7m	
WPNS Jury Member	RAY Tip(USA)	Total Climb	12m	
Chief of Competition	HOLLAND Tom(CAN)	Length of Lap	731m	
	n/a	Number of Laps	1	

Rank	Bib	Name	NPC Code	Sport Class	First Race	Heat:Rank	Race Pts.	WC Pts.
1	7	CAMERON Collin	CAN	LW11.5	1:53.39	Final:1	0.00	100
2	2	GOLUBKOV Ivan	RUS	LW11.5	1:53.89	Final:2	2.65	80
3	1	ROMELE Giuseppe	ITA	LW11	1:58.00	Final:3	24.39	60
4	3	BRITIK Danila	RUS	LW10.5	2:01.76	Final:4	44.29	50
5	4	CNOSSEN Daniel	USA	LW12	2:06.48	Final:5	69.27	45
6	6	SHIN Eui Hyun	KOR	LW12	2:07.98	Final:6	77.20	40
7	8	ZAPLOTINSKY Derek	CAN	LW10.5	2:05.19	Semi:4	62.44	36
8	5	PIKE Aaron	USA	LW11.5	2:05.92	Semi:4	66.30	32
9	26	FURUBERG Arnt Christian	SWE	LW11.5	2:06.21	Semi:5	67.84	29
10	9	MEENAGH Scott	GBR	LW12	2:07.43	Semi:5	74.29	26
11	18	HESS Ethan	CAN	LW12	2:08.92	Semi:6	82.18	24
12	13	MORI Hiroaki	JPN	LW12	2:11.47	Semi:6	95.67	22
13	12	THOMAS Steve	GBR	LW12	2:13.39	13	105.83	20
14	23	FORTIER Sebastien	CAN	LW11.5	2:13.55	14	106.68	18
15	10	ARNOLD Steve	GBR	LW12	2:15.94	15	119.32	16
16	16	SWEENEY Joshua	USA	LW12	2:16.36	16	121.55	15
17	14	WON Yoomin	KOR	LW11.5	2:17.31	17	126.57	14
18	11	PRICE Bryan	USA	LW11.5	2:19.91	18	140.33	13
19	15	PLEWA Krzysztof	POL	LW12	2:20.15	19	141.60	12
20	20	BIGLIONE Michele	ITA	LW12	2:20.38	20	142.82	11
21	19	SAMMARELLI Leo	CAN	LW10	2:21.57	21	149.11	10
22	25	BOURQUE Yves	CAN	LW11	2:26.68	22	176.15	9
23	24	JEONG Jaeseok	KOR	LW10.5	2:26.89	23	177.26	8
24	21	MINAMOTO Takaharu	JPN	LW12	2:29.37	24	190.39	
25	17	SHIBATA Masakiyo	JPN	LW11.5	2:34.67	25	218.43	
26	22	TADANO Hiroto	JPN	LW10.5	3:11.34	26	412.47	



TUE
7 DEC 2021
10:00

CROSS COUNTRY

MEN SPRINT C, SITTING 1.0 KM



RESULTS SUMMARY As of 7 DEC 2021

Weather	Snow Conditions	Temperature		Competitors					
		Air	Snow	Entries	Ranked	DSQ	DNF	DNS	LAP
Sky Clear	Compact	-11.0 °C	0.0 °C	26	26	0	0	0	0

WPNS TD  APEDAILE Len (CAN).

Competition Secretary KALEF Diana (CAN).

Note:

All times except 'Real Time' are calculated times. Calculated time is the real time multiplied by the athlete's percentage.
Delta – Time difference of the competitor's real time and his/her real time equal to the winners result (skiing time).

Legend:

DNF	Did not finish	DNS	Did not start	DSQ	Disqualified
Delta	Time behind ranked 1	IPC	International Paralympic Committee	TD	Technical Delegate
ITn	Intermediate position n	NPC	National Paralympic Committee		



TUE
7 DEC 2021
10:34

CROSS COUNTRY

MEN SPRINT C, STANDING 1.0 KM



RESULTS SUMMARY As of 7 DEC 2021

JURY		COURSE INFORMATION		
WPNS TD	APEDAILE Len(CAN)	Course Name	CC Sprint Standing	
WPNS Assistant TD	BRISBIN Dan(CAN)	Height difference	15m	
WPNS Jury Member	WANG Jeff(TPE)	Maximum Climb	13m	
WPNS Jury Member	RAY Tip(USA)	Total Climb	32m	
Chief of Competition	HOLLAND Tom(CAN)	Length of Lap	1472m	
	n/a	Number of Laps	1	

Rank	Bib	Name	NPC Code	Sport Class	First Race	Heat:Rank	Race Pts.	WC Pts.
1	51	LEKOMTSEV Vladislav	RUS	LW6	3:38.38	Final:1	30.85	100
2	53	MALYSHEV Vitalii	RUS	LW9	3:27.70	Final:2	0.00	80
3	57	PRONKOV Aleksandr	RUS	LW5/7	3:37.92	Final:3	29.52	60
4	58	KAWAYOKE Taiki	JPN	LW5/7	3:43.51	Final:4	45.67	50
5	55	ARENDZ Mark	CAN	LW6	3:35.23	Final:5	21.75	45
6	56	KODLOZEROV Ivan	RUS	LW8	3:48.23	Final:6	59.31	40
7	59	NITTA Yoshihiro	JPN	LW8	3:43.20	Semi:4	44.78	36
8	60	BALUKHTO Oleg	RUS	LW6	3:52.44	Semi:4	71.47	32
9	54	SKUPIEN Witold	POL	LW5/7	3:48.82	Semi:5	61.01	29
10	63	IWAMOTO Keigo	JPN	LW3	4:04.59	Semi:5	106.57	26
11	61	REITER Ruslan	USA	LW8	4:05.15	Semi:6	108.18	24
12	52	MINNEGULOV Rushan	RUS	LW8	3:44.80	Semi:RAL	49.40	22
13	69	BATMUNKH Ganbold	MGL	LW6	4:08.99	13	119.28	20
14	62	TAVASCI Luca	SUI	LW8	4:14.66	14	135.66	18
15	64	TONINELLI Cristian	ITA	LW8	4:15.43	15	137.88	16
16	65	SHEA Drew	USA	LW8	4:16.86	16	142.01	15
17	67	TSEGMID Dashdorj	MGL	LW8	4:21.26	17	154.72	14
18	68	BARBER Kyle	CAN	LW5/7	4:45.14	18	223.71	
19	66	EHMAN Jesse	CAN	LW6	4:46.61	19	227.95	



TUE
7 DEC 2021
10:34

CROSS COUNTRY

MEN SPRINT C, STANDING 1.0 KM



RESULTS SUMMARY As of 7 DEC 2021

Weather	Snow Conditions	Temperature		Competitors					
		Air	Snow	Entries	Ranked	DSQ	DNF	DNS	LAP
Sky Clear	Compact	-10.0 °C	0.0 °C	19	19	0	0	0	0

WPNS TD  APEDAILE Len (CAN).

Competition Secretary KALEF Diana (CAN).

Note:

All times except 'Real Time' are calculated times. Calculated time is the real time multiplied by the athlete's percentage.
Delta – Time difference of the competitor's real time and his/her real time equal to the winners result (skiing time).

Legend:

DNF	Did not finish	DNS	Did not start	DSQ	Disqualified
Delta	Time behind ranked 1	IPC	International Paralympic Committee	TD	Technical Delegate
ITn	Intermediate position n	NPC	National Paralympic Committee		



TUE
7 DEC 2021
11:05

CROSS COUNTRY

MEN SPRINT C, VISUALLY IMP. 1.0 KM



OFFICIAL RESULTS FINAL As of 7 DEC 2021

JURY		COURSE INFORMATION		
WPNS TD	APEDAILE Len(CAN)	Course Name	CC Sprint Standing	
WPNS Assistant TD	BRISBIN Dan(CAN)	Height difference	15m	
WPNS Jury Member	WANG Jeff(TPE)	Maximum Climb	13m	
WPNS Jury Member	RAY Tip(USA)	Total Climb	32m	
Chief of Competition	HOLLAND Tom(CAN)	Length of Lap	1472m	
	n/a	Number of Laps	1	

Rank	Bib	Name	NPC Code	Sport Class	First Race	Heat:Rank	Race Pts.	WC Pts.
1	109	PONOMAREV Oleg <i>Guide: ROMANOV Andrei</i>	RUS	B3	3:23.85	Final:1	0.00	100
2	93	MODIN Zebastian <i>Guide: PERSSON Erik</i>	SWE	B1	3:26.47	Final:2	7.71	80
3	108	UDALTSOV Vladimir <i>Guide: BOGACHEV Ruslan</i>	RUS	B3	3:26.73	Final:3	8.48	60
4	91	MCKEEVER Brian <i>Guide: NISHIKAWA G</i>	CAN	B3	3:30.32	Final:4	19.04	50
5	96	ADICOFF Jake <i>Guide: MICHAUD Nick</i>	USA	B3	3:34.93	Semi:3	32.61	45
6	97	ARTEMOV Aleksandr <i>Guide: CHEREPANOV Iliia</i>	RUS	B1	3:39.30	Semi:3	45.47	40
7	92	CHOKHLAEV Stanislav <i>Guide: KOLODIICHUK Oleg</i>	RUS	B1	3:35.01	Semi:4	32.85	36
8	95	CHALENCON Anthony <i>Guide: OTTONELLO Brice</i>	FRA	B1	3:41.20	Semi:4	51.07	32
9	94	POLUKHIN Nikolai <i>Guide: BEREZIN Eduard</i>	RUS	B2	3:41.21	9	51.10	29
10	98	GARBOWSKI Piotr <i>Guide: TWARDOWSKI J</i>	POL	B3	3:42.60	10	55.19	26
11	110	POVAROV Nikita <i>Guide: EFREMOV Daniil</i>	RUS	B3	3:45.96	11	65.08	24
12	100	CHULKIN Aleksandr <i>Guide: TOKAREV Andrei</i>	RUS	B2	3:46.31	12	66.11	22
13	102	BURDOV Nikolai <i>Guide: SINIAKIN Sergei</i>	RUS	B3	3:49.63	13	75.88	20
14	99	KHAIRULLIN Vladimir <i>Guide: GORSHKOV Dmitrii</i>	RUS	B3	3:55.39	14	92.83	18
15	107	NOWICKI Pawel <i>Guide: KOBRYN Jan</i>	POL	B1	3:57.45	15	98.90	16
16	101	NELSON Max <i>Guide: HAMILTON Simi</i>	USA	B3	4:11.95	16	141.57	15
17	105	BACHINSKY Jesse <i>Guide: NADLERSMITH Levi</i>	CAN	B2	4:12.10	17	142.02	14
18	106	ARIYASU Ryohei <i>Guide: FUJITA Yuhei</i>	JPN	B2	4:17.40	18	157.62	13



CROSS COUNTRY



MEN SPRINT C, VISUALLY IMP. 1.0 KM

TUE
7 DEC 2021
11:05

OFFICIAL RESULTS FINAL As of 7 DEC 2021

19	103	GIL Pawel	POL	B3	4:29.82	19	194.17
20	104	BIENKO Blazej	POL	B3	4:37.57	20	216.98

Guide: DEREN Grzegorz

Weather	Snow Conditions	Temperature		Competitors					
		Air	Snow	Entries	Ranked	DSQ	DNF	DNS	LAP
Sky Clear	Compact	-10.0 °C	0.0 °C	20	20	0	0	0	0

WPNS TD

APEDAILE Len (CAN).

Competition Secretary
KALEF Diana (CAN).

Note:

All times except 'Real Time' are calculated times. Calculated time is the real time multiplied by the athlete's percentage.
Delta – Time difference of the competitor's real time and his/her real time equal to the winners result (skiing time).

Legend:

DNF	Did not finish	DNS	Did not start	DSQ	Disqualified
Delta	Time behind ranked 1	IPC	International Paralympic Committee	TD	Technical Delegate
ITn	Intermediate position n	NPC	National Paralympic Committee		



CROSS COUNTRY



SAT
4 DEC 2021
10:00

WOMEN SHORT C, SITTING 5.0 KM

FINAL

OFFICIAL RESULTS As of 4 DEC 2021

JURY			COURSE INFORMATION		
WPNS TD	APEDAILE Len(CAN)		Course Name	CC Short Sitting	
WPNS Assistant TD	BRISBIN Dan(CAN)		Height difference	21m	
Chief of Competition	HOLLAND Tom(CAN)		Maximum Climb	14m	
	n/a		Total Climb	52m	
	n/a		Length of Lap	2431m	
	n/a		Number of Laps	2	

Rank	Bib	Name	NPC Code	Sport Class	%	2.5 Km Time(RK)	Real Time	Delta	Result	Race Pts.	WC Pts.
1	15	MASTERS Oksana	USA	LW12	100	7:00.9 (1)	14:34.5		14:34.5	0.00	100
2	13	GRETSCH Kendall	USA	LW11.5	96	7:26.0 (2)	15:56.7	+45.8	15:18.4	30.12	80
3	12	KOCHEROVA Natalia	RUS	LW12	100	7:34.8 (3)	15:57.3	+1:22.8	15:57.3	56.81	60
4	14	ZAINULLINA Marta	RUS	LW12	100	7:37.6 (4)	16:05.9	+1:31.4	16:05.9	62.71	50
5	8	PICTON Christina	CAN	LW12	100	7:56.8 (5)	16:34.8	+2:00.3	16:34.8	82.54	45
6	11	GULIAEVA Irina	RUS	LW12	100	8:02.4 (6)	16:46.2	+2:11.7	16:46.2	90.36	40
7	9	ABDIKARIMOVA Akzhana	RUS	LW10.5	87	8:16.2 (8)	19:35.8	+2:50.6	17:02.9	101.82	36
8	10	IOVLEVA Mariia	RUS	LW12	100	8:08.4 (7)	17:03.0	+2:28.5	17:03.0	101.89	32
9	6	DOEDERLEIN Lera	USA	LW12	100	9:21.6 (9)	19:18.8	+4:44.3	19:18.8	195.06	
10	7	BILODEAU Lyne-Marie	CAN	LW12	100	9:55.6 (10)	20:41.9	+6:07.4	20:41.9	252.08	
11	1	GORDON Hope	GBR	LW12	100	10:11.0 (11)	21:09.3	+6:34.8	21:09.3	270.87	
12	4	MARTIN Erin	USA	LW10	86	10:12.0 (12)	25:21.7	+8:24.8	21:48.7	297.91	
13	3	GALEOTALANZA Heather	USA	LW11.5	96	10:24.9 (13)	23:03.2	+7:52.3	22:07.9	311.08	
14	5	RONDEAU Joy	USA	LW11.5	96	11:46.5 (14)	27:21.7	+12:10.8	26:16.0	481.30	
15	2	BRODSKY Amy	USA	LW10	86	16:21.5 (15)	40:40.4	+23:43.5	34:58.7	839.93	

Weather	Snow Conditions	Temperature		Competitors					
		Air	Snow	Entries	Ranked	DSQ	DNF	DNS	LAP
Partly cloudy	Compact	-11.0 °C	0.0 °C	15	15	0	0	0	0

WPNS TD
W Apedaile
APEDAILE Len (CAN).

Competition Secretary

KALEF Diana (CAN).

Note:
All times except 'Real Time' are calculated times. Calculated time is the real time multiplied by the athlete's percentage.
Delta – Time difference of the competitor's real time and his/her real time equal to the winners result (skiing time).

Legend:
DNF Did not finish **DNS** Did not start **DSQ** Disqualified
Delta Time behind ranked 1 **IPC** International Paralympic Committee **TD** Technical Delegate
ITn Intermediate position n **NPC** National Paralympic Committee



CROSS COUNTRY



SAT
4 DEC 2021
12:00

WOMEN SHORT C, STANDING 5.0 KM

FINAL

OFFICIAL RESULTS As of 4 DEC 2021

JURY		COURSE INFORMATION		
WPNS TD	APEDAILE Len(CAN)	Course Name	CC Short Standing Women	
WPNS Assistant TD	BRISBIN Dan(CAN)	Height difference	31m	
Chief of Competition	HOLLAND Tom(CAN)	Maximum Climb	31m	
	n/a	Total Climb	112m	
	n/a	Length of Lap	2500m	
	n/a	Number of Laps	2	

Rank	Bib	Name	NPC Code	Sport Class	%	2.5 Km Time(Rk)	Real Time	Delta	Result	Race Pts.	WC Pts.
1	59	WILKIE Natalie	CAN	LW8	92	7:09.7 (2)	16:17.7		14:59.5	0.00	100
1	61	HUDAK Brittany	CAN	LW8	92	7:07.4 (1)	16:17.7		14:59.5	0.00	100
3	62	RUMYANTSEVA Ekaterina	RUS	LW5/7	80	7:46.7 (4)	20:09.9	+1:25.6	16:07.9	45.63	60
4	53	YOUNG Emily	CAN	LW6	90	7:43.0 (3)	17:56.4	+1:17.0	16:08.8	46.23	50
5	52	PETERSON Sydney	USA	LW9	88	7:54.4 (5)	18:47.3	+1:45.2	16:32.0	61.70	45
6	60	MIKHEEVA Iuliia	RUS	LW8	92	8:01.3 (6)	18:36.7	+2:19.0	17:07.4	85.31	40
7	58	FARON Iweta	POL	LW8	92	8:10.6 (7)	18:36.9	+2:19.2	17:07.5	85.38	36
8	55	ABE Yurika	JPN	LW6	90	8:31.7 (9)	19:59.8	+3:20.4	17:59.8	120.27	32
9	57	ARAVICH Danielle	USA	LW8	92	8:29.3 (8)	19:55.1	+3:37.4	18:19.5	133.41	29
10	56	DEKIJIMA Momoko	JPN	LW6	90	9:14.2 (10)	21:40.6	+5:01.2	19:30.5	180.77	
11	51	MILLER Grace	USA	LW8	92	9:14.8 (11)	21:38.6	+5:20.9	19:54.7	196.91	
12	54	IWAMOTO Mika	JPN	LW8	92	10:43.3 (12)	24:44.1	+8:26.4	22:45.4	310.77	

Weather	Snow Conditions	Temperature		Competitors					
		Air	Snow	Entries	Ranked	DSQ	DNF	DNS	LAP
Partly cloudy	Compact	-10.0 °C	0.0 °C	12	12	0	0	0	0

WPNS TD

APEDAILE Len (CAN).

Competition Secretary

KALEF Diana (CAN).

Note:
All times except 'Real Time' are calculated times. Calculated time is the real time multiplied by the athlete's percentage.
Delta – Time difference of the competitor's real time and his/her real time equal to the winners result (skiing time).

Legend:
DNF Did not finish **DNS** Did not start **DSQ** Disqualified
Delta Time behind ranked 1 **IPC** International Paralympic Committee **TD** Technical Delegate
ITn Intermediate position n **NPC** National Paralympic Committee



CROSS COUNTRY



SAT
4 DEC 2021
12:20

WOMEN SHORT C, VISUALLY IMP. 5.0 KM

FINAL

OFFICIAL RESULTS As of 4 DEC 2021

JURY		COURSE INFORMATION			
WPNS TD	APEDAILE Len(CAN)	Course Name	CC Short Standing Women		
WPNS Assistant TD	BRISBIN Dan(CAN)	Height difference	31m		
Chief of Competition	HOLLAND Tom(CAN)	Maximum Climb	31m		
	n/a	Total Climb	112m		
	n/a	Length of Lap	2500m		
	n/a	Number of Laps	2		

Rank	Bib	Name	NPC Code	Sport Class	%	2.5 Km Time(RK)	Real Time	Delta	Result	Race Pts.	WC Pts.
1	79	PANFEROVA Anna Guide: ZHUKOV Andrei	RUS	B2	99	7:14.2 (1)	15:19.5		15:10.3	0.00	100
2	78	KHLYZOVA Vera Guide: IAKIMOVA Natalia	RUS	B2	99	7:18.9 (2)	15:42.1	+22.6	15:32.7	14.76	80
3	77	GALITSYNA Marina Guide: TOKAREV Andrei	RUS	B1	88	7:40.7 (4)	18:39.3	+1:24.9	16:25.0	49.24	60
4	75	SMIRNOVA Iuliia Guide: TARASOV Roman	RUS	B2	99	8:05.2 (5)	17:24.6	+2:05.1	17:14.2	81.67	50
5	71	TERESHCHENKOVA M Guide: PODZOROV Anton	RUS	B3	100	8:06.4 (6)	17:17.9	+2:07.6	17:17.9	84.10	45
6	76	UMRILOVA Vlada Guide: VESELOV Artem	RUS	B3	100	8:27.7 (7)	17:36.4	+2:26.1	17:36.4	96.30	40
7	72	BAGIIAN Anastasiia Guide: SINIAKIN Sergei	RUS	B1	88	7:39.8 (3)	20:32.7	+3:18.3	18:04.8	115.02	36
8	73	MOSHKOVSKAIA E Guide: TIKHONOV Petr	RUS	B2	99	8:56.8 (8)	18:59.6	+3:40.1	18:48.2	143.62	32
9	74	GORSKA Aneta Guide: SPIERENBURG C	POL	B2	99	10:24.2 (9)	21:43.0	+6:23.5	21:30.0	250.27	

Weather	Snow Conditions	Temperature		Competitors					
		Air	Snow	Entries	Ranked	DSQ	DNF	DNS	LAP
Partly cloudy	Compact	-10.0 °C	0.0 °C	9	9	0	0	0	0

WPNS TD

APEDAILE Len (CAN).

Competition Secretary

KALEF Diana (CAN).

Note:
All times except 'Real Time' are calculated times. Calculated time is the real time multiplied by the athlete's percentage.
Delta – Time difference of the competitor's real time and his/her real time equal to the winners result (skiing time).

Legend:

DNF	Did not finish	DNS	Did not start	DSQ	Disqualified
Delta	Time behind ranked 1	IPC	International Paralympic Committee	TD	Technical Delegate
ITn	Intermediate position n	NPC	National Paralympic Committee		

Canmore 2021 World Para Nordic Skiing World Cup



SUN
5 DEC 2021
10:00

CROSS COUNTRY

MEN MIDDLE F, SITTING 10.0 KM

FINAL



OFFICIAL RESULTS As of 5 DEC 2021

JURY			COURSE INFORMATION		
WPNS TD	APEDAILE Len(CAN)		Course Name	CC Middle Sitting Men	
WPNS Assistant TD	BRISBIN Dan(CAN)		Height difference	21m	
Chief of Competition	HOLLAND Tom(CAN)		Maximum Climb	14m	
	n/a		Total Climb	52m	
	n/a		Length of Lap	2431m	
	n/a		Number of Laps	4	

Rank	Bib	Name	NPC Code	Sport Class	%	2.5 Km Time(Rk)	5.0 Km Time(Rk)	7.5 Km Time(Rk)	Real Time	Delta	Result	Race Pts.	WC Pts.
1	22	ROMELE Giuseppe	ITA	LW11	93	6:01.5 (3)	12:21.4 (1)	18:40.6 (1)	27:04.7		25:11.0	0.00	100
2	21	GOLUBKOV Ivan	RUS	LW11.5	96	5:57.1 (1)	12:21.7 (2)	18:51.8 (2)	26:47.3	+33.4	25:43.0	12.71	80
3	16	CAMERON Collin	CAN	LW11.5	96	6:00.6 (2)	12:31.0 (3)	19:10.1 (3)	27:07.7	+53.8	26:02.6	20.49	60
4	19	BRITIK Danila	RUS	LW10.5	87	6:09.1 (4)	12:45.4 (4)	19:29.3 (4)	30:31.0	+1:34.3	26:33.0	32.56	50
5	14	ZAPLOTINSKY Derek	CAN	LW10.5	87	6:18.3 (5)	12:59.4 (5)	19:46.3 (5)	30:53.2	+1:56.5	26:52.3	40.23	45
6	20	DAVIDOVICH Aleksandr	RUS	LW12	100	6:19.8 (6)	13:03.9 (6)	19:50.4 (6)	26:54.7	+1:43.7	26:54.7	41.18	40
7	13	MEENAGH Scott	GBR	LW12	100	6:23.6 (8)	13:16.6 (8)	20:06.9 (8)	27:13.9	+2:02.9	27:13.9	48.80	36
8	17	SHIN Eui Hyun	KOR	LW12	100	6:20.7 (7)	13:05.8 (7)	20:00.7 (7)	27:18.4	+2:07.4	27:18.4	50.59	32
9	12	ARNOLD Steve	GBR	LW12	100	6:40.2 (11)	13:43.1 (10)	20:45.4 (9)	28:07.1	+2:56.1	28:07.1	69.93	29
10	11	PLEWA Krzysztof	POL	LW12	100	6:49.1 (13)	14:02.6 (13)	21:07.8 (12)	28:25.9	+3:14.9	28:25.9	77.39	26
11	15	BYCHENOK Aleksei	RUS	LW12	100	6:32.7 (9)	13:33.9 (9)	21:02.6 (10)	28:31.4	+3:20.4	28:31.4	79.58	24
12	3	FURUBERG Arnt Christian	SWE	LW11.5	96	6:39.6 (10)	13:52.5 (11)	21:06.1 (11)	29:43.9	+3:30.0	28:32.5	80.01	22
13	18	CNOSSEN Daniel	USA	LW12	100	6:44.7 (12)	13:53.8 (12)	21:11.5 (13)	28:48.1	+3:37.1	28:48.1	86.21	20
14	8	HESS Ethan	CAN	LW12	100	6:50.5 (15)	14:05.7 (14)	21:21.9 (14)	28:52.3	+3:41.3	28:52.3	87.88	18
15	1	FORTIER Sebastien	CAN	LW11.5	96	6:50.2 (14)	14:09.3 (15)	21:29.6 (15)	30:10.2	+3:56.3	28:57.8	90.06	16
16	5	MINAMOTO Takaharu	JPN	LW12	100	6:58.5 (16)	14:23.6 (16)	22:00.3 (16)	29:53.4	+4:42.4	29:53.4	112.14	15
17	7	SAMMARELLI Leo	CAN	LW10	86	7:10.6 (17)	15:00.9 (17)	22:58.3 (17)	36:23.1	+7:06.2	31:17.5	145.53	14
18	4	JEONG Jaeseok	KOR	LW10.5	87	7:17.5 (18)	15:14.7 (18)	23:09.2 (18)	36:02.6	+7:05.9	31:21.5	147.12	13
19	6	BIGLIONE Michele	ITA	LW12	100	7:19.3 (19)	15:18.3 (19)	23:26.5 (19)	31:45.0	+6:34.0	31:45.0	156.45	12
20	10	SWEENEY Joshua	USA	LW12	100	7:32.4 (20)	15:36.5 (20)	23:50.9 (20)	32:09.6	+6:58.6	32:09.6	166.22	11
21	9	SHIBATA Masakiyo	JPN	LW11.5	96	7:48.4 (22)	15:53.5 (21)	24:16.7 (21)	34:20.3	+8:06.4	32:57.9	185.40	
22	2	BOURQUE Yves	CAN	LW11	93	7:46.7 (21)	16:08.7 (22)	24:41.4 (22)	36:00.3	+8:55.6	33:29.1	197.79	



SUN
5 DEC 2021
10:00

CROSS COUNTRY

MEN MIDDLE F, SITTING 10.0 KM

FINAL



OFFICIAL RESULTS As of 5 DEC 2021

Weather	Snow Conditions	Temperature		Competitors					
		Air	Snow	Entries	Ranked	DSQ	DNF	DNS	LAP
Partly cloudy	Compact	-14.0 °C	0.0 °C	22	22	0	0	0	0

WPNS TD

APEDAILE Len (CAN).

Competition Secretary
STEPHEN Allison (CAN).

Note:

All times except 'Real Time' are calculated times. Calculated time is the real time multiplied by the athlete's percentage.
Delta – Time difference of the competitor's real time and his/her real time equal to the winners result (skiing time).

Legend:

DNF	Did not finish	DNS	Did not start	DSQ	Disqualified
Delta	Time behind ranked 1	IPC	International Paralympic Committee	TD	Technical Delegate
ITn	Intermediate position n	NPC	National Paralympic Committee		



Canmore 2021 World Para Nordic Skiing World Cup

CROSS COUNTRY

OFFICIAL RESULTS



MEN MIDDLE F,STANDING 12.5 KM

As of 5 DEC 2021

SUN
5 DEC 2021
12:05

FINAL

JURY			COURSE INFORMATION		
WPNS TD	APEDAILE Len(CAN)		Course Name	CC Middle Standing Men	
WPNS Assistant TD	BRISBIN Dan(CAN)		Height difference	31m	
Chief of Competition	HOLLAND Tom(CAN)		Maximum Climb	31m	
	n/a		Total Climb	112m	
	n/a		Length of Lap	2500m	
	n/a		Number of Laps	5	

Rank	Bib	Name	NPC Code	Sport Class	%	2.5 Km Time(Rk)	5.0 Km Time(Rk)	7.5 Km Time(Rk)	10.0 Km Time(Rk)	Real Time	Delta	Result	Race Pts.	WC Pts.
1	70	LEKOMTSEV Vladislav	RUS	LW6	95	5:24.6 (1)	11:04.8 (1)	16:43.3 (1)	22:33.0 (1)	30:09.8		28:39.3	0.00	100
2	67	MALYSHEV Vitalii	RUS	LW9	89	5:29.8 (2)	11:20.1 (2)	17:09.7 (2)	23:03.7 (2)	32:48.3	+36.5	29:11.8	11.34	80
3	69	MINNEGULOV Rushan	RUS	LW8	96	5:45.6 (5)	11:40.5 (4)	17:23.0 (3)	23:16.0 (3)	30:44.0	+53.1	29:30.2	17.76	60
4	63	PRONKOV Aleksandr	RUS	LW5/7	90	5:33.1 (3)	11:27.8 (3)	17:27.3 (4)	23:38.9 (4)	33:12.4	+1:22.1	29:53.2	25.79	50
5	68	DAVIET Benjamin	FRA	LW2	93	5:38.0 (4)	11:46.6 (5)	17:57.6 (5)	24:11.6 (5)	33:02.7	+2:14.0	30:43.9	43.48	45
6	62	KAWAYOKE Taiki	JPN	LW5/7	90	5:55.1 (7)	11:56.0 (6)	17:59.3 (6)	24:30.2 (6)	34:31.2	+2:40.9	31:04.1	50.53	40
7	66	SKUPIEN Witold	POL	LW5/7	90	6:02.3 (8)	12:19.4 (8)	18:39.3 (8)	25:02.2 (7)	35:14.1	+3:23.8	31:42.7	64.00	36
8	64	KODLOZEROV Ivan	RUS	LW8	96	5:51.6 (6)	12:12.4 (7)	18:36.6 (7)	25:09.7 (8)	33:10.3	+3:19.4	31:50.7	66.79	32
9	61	BALUKHTO Oleg	RUS	LW6	95	6:10.0 (9)	12:42.3 (9)	19:20.0 (9)	25:54.3 (9)	34:12.5	+4:02.7	32:29.9	80.47	29
10	53	TSEGMID Dashdorj	MGL	LW8	96	6:22.8 (11)	13:04.0 (11)	19:47.2 (10)	26:23.9 (10)	34:32.4	+4:41.5	33:09.5	94.29	26
11	51	SATO Keiichi	JPN	LW8	96	6:14.3 (10)	12:59.1 (10)	19:47.7 (11)	26:31.2 (11)	35:00.8	+5:09.9	33:36.8	103.82	24
12	57	TONINELLI Cristian	ITA	LW8	96	6:40.7 (15)	13:44.2 (15)	20:49.3 (14)	27:45.2 (13)	36:12.0	+6:21.1	34:45.1	127.66	22
13	60	REITER Ruslan	USA	LW8	96	6:24.1 (12)	13:26.8 (12)	20:20.6 (12)	27:26.9 (12)	36:12.2	+6:21.3	34:45.3	127.73	20
14	58	IWAMOTO Keigo	JPN	LW3	87	6:40.6 (14)	13:40.1 (14)	20:46.4 (13)	28:09.0 (14)	41:04.4	+8:08.2	35:44.0	148.21	18
15	52	BATMUNKH Ganbold	MGL	LW6	95	6:30.9 (13)	13:34.7 (13)	20:51.4 (15)	28:13.2 (15)	37:39.7	+7:29.9	35:46.7	149.15	16
16	59	TAVASCI Luca	SUI	LW8	96	6:44.9 (16)	13:59.0 (16)	21:14.5 (16)	28:38.1 (16)	37:51.7	+8:00.8	36:20.8	161.05	15
17	56	SHEA Drew	USA	LW8	96	7:28.2 (19)	15:10.3 (19)	22:24.1 (18)	29:40.0 (17)	38:36.6	+8:45.7	37:03.9	176.09	14
18	55	EHMAN Jesse	CAN	LW6	95	6:57.1 (17)	14:26.5 (17)	22:03.5 (17)	29:42.0 (18)	39:24.0	+9:14.2	37:25.8	183.74	
19	54	BARBER Kyle	CAN	LW5/7	90	7:14.3 (18)	14:54.2 (18)	22:46.2 (19)	30:39.1 (19)	42:55.8	+11:05.5	38:38.2	209.00	



SUN
5 DEC 2021
12:05

FINAL

Did Not Start				Time(Rk)	Time(Rk)	Time(Rk)	Time(Rk)	
65	ARENDZ Mark	CAN	LW6	95			00.0	

Weather	Snow Conditions	Temperature		Competitors					
		Air	Snow	Entries	Ranked	DSQ	DNF	DNS	LAP
Partly cloudy	Compact	-12.0 °C	0.0 °C	20	19	0	0	1	0

WPNS TD

W. Apedaile

APEDAILE Len (CAN).

Competition Secretary

STEPHEN Allison (CAN).

Note:
 All times except 'Real Time' are calculated times. Calculated time is the real time multiplied by the athlete's percentage.
 Delta – Time difference of the competitor's real time and his/her real time equal to the winners result (skiing time).

Legend:

DNF	Did not finish	DNS	Did not start	DSQ	Disqualified
Delta	Time behind ranked 1	IPC	International Paralympic Committee	TD	Technical Delegate
ITn	Intermediate position n	NPC	National Paralympic Committee		



SUN
5 DEC 2021
13:00

JURY				COURSE INFORMATION			
WPNS TD	APEDAILE Len(CAN)	Course Name	CC Middle Standing Men				
WPNS Assistant TD	BRISBIN Dan(CAN)	Height difference	31m				
Chief of Competition	HOLLAND Tom(CAN)	Maximum Climb	31m				
	n/a	Total Climb	112m				
	n/a	Length of Lap	2500m				
	n/a	Number of Laps	5				

Rank	Bib	Name	NPC Code	Sport Class	%	2.5 Km Time(Rk)	5.0 Km Time(Rk)	7.5 Km Time(Rk)	10.0 Km Time(Rk)	Real Time	Delta	Result	Race Pts.	WC Pts.
1	99	MCKEEVER Brian <i>Guide: NISHIKAWA G</i>	CAN	B3	100	5:21.0 (3)	11:14.2 (3)	17:01.5 (3)	22:53.4 (2)	28:50.2		28:50.2	0.00	100
2	98	CHOKHLAEV Stanislav <i>Guide: KOLODIICHUK Oleg</i>	RUS	B1	88	5:20.5 (2)	11:07.6 (2)	16:59.4 (1)	22:53.3 (1)	32:47.6	+01.4	28:51.5	0.45	80
3	94	ADICOFF Jake <i>Guide: HAMILTON Simi</i>	USA	B3	100	5:15.9 (1)	11:03.4 (1)	17:01.0 (2)	22:59.3 (3)	29:02.7	+12.5	29:02.7	4.33	60
4	83	PONOMAREV Oleg <i>Guide: ROMANOV Andrei</i>	RUS	B3	100	5:45.0 (5)	11:44.5 (5)	17:45.6 (4)	23:41.5 (4)	29:44.4	+54.2	29:44.4	18.80	50
5	96	POLUKHIN Nikolai <i>Guide: BEREZIN Eduard</i>	RUS	B2	99	5:47.1 (6)	11:57.3 (7)	18:02.7 (5)	24:09.9 (5)	30:53.8	+1:46.1	30:35.3	36.45	45
6	97	MODIN Zebastian <i>Guide: PERSSON Erik</i>	SWE	B1	88	5:49.0 (7)	11:54.4 (6)	18:08.7 (6)	24:25.8 (6)	35:00.1	+2:14.0	30:48.1	40.89	40
7	95	CHALENCON Anthony <i>Guide: POUYE Alexandre</i>	FRA	B1	88	5:39.2 (4)	11:43.8 (4)	18:12.9 (7)	24:53.2 (7)	35:53.9	+3:07.8	31:35.4	57.29	36
8	82	UDALTSOV Vladimir <i>Guide: BOGACHEV Ruslan</i>	RUS	B3	100	5:59.7 (8)	12:31.0 (8)	19:04.2 (8)	25:26.5 (8)	32:17.5	+3:27.3	32:17.5	71.89	32
9	92	GARBOWSKI Piotr <i>Guide: TWARDOWSKI J</i>	POL	B3	100	6:11.1 (11)	12:45.5 (11)	19:22.9 (9)	26:07.4 (10)	33:00.8	+4:10.6	33:00.8	86.90	29
10	90	CHULKIN Aleksandr <i>Guide: TOKAREV Andrei</i>	RUS	B2	99	6:01.6 (9)	12:34.8 (9)	19:23.0 (10)	26:01.6 (9)	33:50.3	+4:42.6	33:30.0	97.03	26
11	81	POVAROV Nikita <i>Guide: EFREMOV Daniil</i>	RUS	B3	100	6:05.8 (10)	12:44.5 (10)	19:33.1 (11)	26:32.8 (11)	33:34.3	+4:44.1	33:34.3	98.52	24



SUN
5 DEC 2021
13:00

Rank	Bib	Name	NPC Code	Sport Class	%	2.5 Km Time(Rk)	5.0 Km Time(Rk)	7.5 Km Time(Rk)	10.0 Km Time(Rk)	Real Time	Delta	Result	Race Pts.	WC Pts.
12	88	BURDOV Nikolai <i>Guide: SINIAKIN Sergei</i>	RUS	B3	100	6:15.2 (12)	13:16.0 (12)	20:07.3 (12)	26:56.9 (12)	34:03.8	+5:13.6	34:03.8	108.75	22
13	91	KHAIRULLIN Vladimir <i>Guide: GORSHKOV Dmitrii</i>	RUS	B3	100	6:38.5 (14)	13:49.8 (14)	21:03.6 (14)	28:11.0 (14)	35:40.3	+6:50.1	35:40.3	142.21	20
14	89	NELSON Max <i>Guide: MICHAUD Nick</i>	USA	B3	100	6:58.5 (16)	14:21.4 (15)	21:48.5 (15)	29:13.7 (15)	36:54.2	+8:04.0	36:54.2	167.84	18
15	87	GIL Pawel <i>Guide: DEREN Grzegorz</i>	POL	B3	100	6:56.9 (15)	14:41.2 (16)	22:28.4 (16)	30:21.8 (16)	38:13.1	+9:22.9	38:13.1	195.20	
16	84	NOWICKI Pawel <i>Guide: KOBRYN Jan</i>	POL	B1	88	7:01.4 (17)	14:48.5 (17)	22:38.7 (17)	30:32.9 (17)	43:45.8	+10:59.7	38:30.7	201.31	
17	85	ARIYASU Ryohei <i>Guide: FUJITA Yuhei</i>	JPN	B2	99	7:13.8 (18)	15:02.5 (18)	22:49.2 (18)	30:36.4 (18)	38:56.8	+9:49.1	38:33.4	202.24	

Disqualified					Time(Rk)	Time(Rk)	Time(Rk)	Time(Rk)			
86	BACHINSKY Jesse	CAN	B2	99	6:35.8 (13)	13:45.2 (13)	20:49.6 (13)	27:57.9 (13)	34:09.4		
<i>Guide: NADLERSMITH Levi</i>											

Reason for Disqualification


Bib Number 86 343.6 Athlete did not ski the marked course in correct sequence

Did Not Start					Time(Rk)	Time(Rk)	Time(Rk)	Time(Rk)			
93	ARTEMOV Aleksandr	RUS	B1	88					00.0		
<i>Guide: CHEREPANOV Ilija</i>											



SUN
5 DEC 2021
13:00

Weather	Snow Conditions	Temperature		Competitors					
		Air	Snow	Entries	Ranked	DSQ	DNF	DNS	LAP
Partly cloudy	Compact	-11.0 °C	0.0 °C	19	17	1	0	1	0

WPNS TD

APEDAILE Len (CAN).

Competition Secretary
STEPHEN Allison (CAN).

Note:

All times except 'Real Time' are calculated times. Calculated time is the real time multiplied by the athlete's percentage.
Delta – Time difference of the competitor's real time and his/her real time equal to the winners result (skiing time).

Legend:

DNF	Did not finish	DNS	Did not start	DSQ	Disqualified
Delta	Time behind ranked 1	IPC	International Paralympic Committee	TD	Technical Delegate
ITn	Intermediate position n	NPC	National Paralympic Committee		